


Viewer





The PURALUCE VIEWER is an architectural accent light, that can be applied as a simple exterior walkway marker light or in interior applications that will provide soft, even illumination for stairways and corridors. The crisp die-cast housing introduces a unique architectural design to any application. With a CRI of 93 and an R9 value of 82, these LED sources provide exceptional color rendering. The color consistency is further ensured by 2-step MacAdam ellipse binning. Durable construction allows this product to be used in both interior and exterior IP65 applications. VIEWER is available in 4 standard finishes with the option to create a one-of-a-kind lighting element with a custom painted color.

Standard Finishes shining palladium natural copper corten painted zinc



Shining Palladium



Natural Copper



Corten Painted



Zinc

JOB: TYPE: QUANTITY:

NOTES:



Technical Data

Input

700mA

Voltage

2~3V

Wattage

3W

Color Temperatures

2700°K (WW), 3000°K (W), 4000°K (N)

2 step MacAdam ellipse binning

CRI / R9

92/84

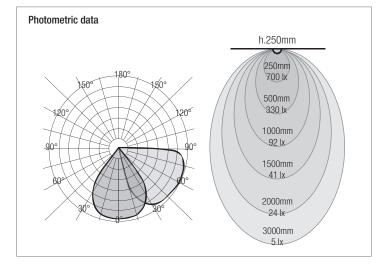
Lumens

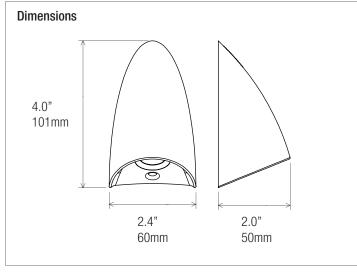
350 lm (WW) 375 lm (W) 426 lm (N)

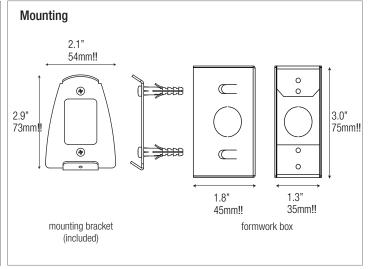
Optic

80°









Order Code:

 Code
 Wattage
 Voltage
 CRI & CCT
 Finish
 Mounting (optional)

 VIW
 - 3W - 700MA

 927 = 90 CRI, 2700°K
 SS = Stainless Steel
 FWB = Formwork box

 930 = 90 CRI, 3000°K
 NC = Natural Copper
 FWB = Formwork box

 940 = 90 CRI, 4000°K
 CT = Corten

ZN = Zinc **XX** = Custom



Drivers

Non-dimmable DR-4W700MA-OUT - 1 piece

Universal Dimmable (TRIAC/ELV/0-10V)
DR-15W700MA-DIWL-UNV - 4 to 5 pieces





Some of your custom color options. Fixtures can be customized to any RAL color.